Exploring an Ultracold Fermi-Fermi Mixture: Interspecies Feshbach Resonances and Scattering Properties of ⁶Li and ⁴⁰K

E. Wille, ^{1,2} F. M. Spiegelhalder, ¹ G. Kerner, ¹ D. Naik, ¹ A. Trenkwalder, ¹ G. Hendl, ¹ F. Schreck, ¹ R. Grimm, ^{1,2} T. G. Tiecke, ³ J. T. M. Walraven, ³ S. J. J. M. F. Kokkelmans, ⁴ E. Tiesinga, ⁵ and P. S. Julienne ⁵

¹Institut für Quantenoptik und Quanteninformation, Österreichische Akademie der Wissenschaften, 6020 Innsbruck, Austria
²Institut für Experimentalphysik und Forschungszentrum für Quantenphysik, Universität Innsbruck, 6020 Innsbruck, Austria
³Van der Waals-Zeeman Institute, University of Amsterdam, 1018 XE, The Netherlands
⁴Eindhoven University of Technology, P.O. Box 513, 5600 MB Eindhoven, The Netherlands
⁵Joint Quantum Institute, National Institute of Standards and Technology and University of Maryland,
Gaithersburg, Maryland 20899-8423, USA
(Received 19 November 2007; published 5 February 2008)

We report on the observation of Feshbach resonances in an ultracold mixture of two fermionic species, 6 Li and 40 K. The experimental data are interpreted using a simple asymptotic bound state model and full coupled channels calculations. This unambiguously assigns the observed resonances in terms of various s- and p-wave molecular states and fully characterizes the ground-state scattering properties in any combination of spin states.

DOI: 10.1103/PhysRevLett.100.053201 PACS numbers: 34.50.-s, 05.30.Fk, 67.85.-d

Fermion pairing and Fermi superfluidity are key phenomena in superconductors, liquid 3 He, and other fermionic many-body systems. Our understanding of the underlying mechanisms is far from being complete, in particular, for technologically relevant high- T_c superconductors. The emerging field of ultracold atomic Fermi gases has opened up unprecedented possibilities to realize versatile and well-defined model systems. The control of interactions, offered in a unique way by Feshbach resonances in ultracold gases, is a particularly important feature. Such resonances have been used to achieve the formation of bosonic molecules in Fermi gases and to control pairing in many-body regimes [1–5].

So far all experiments on strongly interacting Fermi systems have been based on two-component spin mixtures of the same fermionic species, either ⁶Li or ⁴⁰K [1,2]. Control of pairing is achieved via a magnetically tunable s-wave interaction between the two states. After a series of experiments on balanced spin mixtures with equal populations of the two states, recent experiments on ⁶Li have introduced spin imbalance as a new degree of freedom and begun to explore novel superfluid phases [6,7]. Mixing two different fermionic species leads to unprecedented versatility and control. Unequal masses and the different responses to external fields lead to a large parameter space for experiments and promise a great variety of new phenomena [8-12]. The combination of the two fermionic alkali species, ⁶Li and ⁴⁰K, is a prime candidate to realize strongly interacting Fermi-Fermi systems.

In this Letter, we realize a mixture of ${}^6\mathrm{Li}$ and ${}^{40}\mathrm{K}$ and identify heteronuclear Feshbach resonances [13–15]. This allows us to characterize the basic interaction properties. Figure 1 shows the atomic ground-state energy structure. We label the energy levels $\mathrm{Li}|i\rangle$ and $\mathrm{K}|j\rangle$, counting the states with rising energy. The hyperfine splitting of ${}^6\mathrm{Li}$ is

 $(3/2)a_{\rm hf}^{\rm Li}/h=228.2$ MHz. For 40 K, the hyperfine structure is inverted and the splitting amounts to $(9/2)a_{\rm hf}^{\rm K}/h=-1285.8$ MHz [16]. For the low-lying states with $i\leq 3$ and $j\leq 10$, the projection quantum numbers are given by $m_{\rm Li}=-i+3/2$ and $m_{\rm K}=j-11/2$. A Li $|i\rangle$ K $|j\rangle$ mixture can undergo rapid decay via spin relaxation if exoergic two-body processes exist that preserve the total projection quantum number $M_{\rm F}=m_{\rm Li}+m_{\rm K}=-i+j-4$. Whenever one of the species is in the absolute ground state and the other one is in a low-lying state (i=1 and $j\leq 10$ or j=1 and $i\leq 3$), spin relaxation is strongly suppressed [17].

We prepare the mixture in an optical dipole trap, which is formed by two 70 W-laser beams (wavelength 1070 nm), crossing at an angle of 12° [18]. The dipole trap is loaded with about 10⁷ ⁶Li atoms and a few 10⁴ ⁴⁰K atoms from a two-species magneto-optical trap (MOT). At this stage the trap depth for ⁶Li (⁴⁰K) is 1.7 mK (3.6 mK) and the trap oscillation frequencies are 13 kHz (7.3 kHz) and 1.7 kHz (1.0 kHz) in radial and axial directions. After preparation

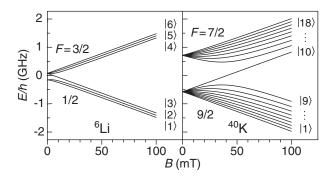


FIG. 1. Ground-state energies of $^6\mathrm{Li}$ and $^{40}\mathrm{K}$ versus magnetic field.

of the internal states of the atoms [18], a balanced mixture of Li|1 \rangle and Li|2 \rangle atoms together with K|1 \rangle atoms is obtained. We perform evaporative cooling at a magnetic field of 76 mT close to the 83.4 mT Feshbach resonance between Li|1 \rangle and Li|2 \rangle [1,2] by reducing the optical dipole trap depth exponentially by a factor of 70 over 2.5 s. We observe that potassium remains thermalized with lithium during the evaporation. This results in 10⁵ Li|1 \rangle and 10⁵ Li|2 \rangle atoms together with 10⁴ K|1 \rangle atoms at a temperature of 4 μ K. This three-component Fermi mixture serves as a starting point to prepare several different stable two-component mixtures, namely Li $|2\rangle K|1\rangle$, Li $|1\rangle K|1\rangle$, $\text{Li}|1\rangle K|2\rangle$, or $\text{Li}|1\rangle K|3\rangle$ with $M_F = -5, -4, -3, -2, \text{ re-}$ spectively. Atoms in the $K|1\rangle$ state are transferred to the desired state with adiabatic radio-frequency sweeps. Population in unwanted states is pushed out of the trap by pulses of resonant light [18]. Finally, to increase the collision rate, the sample is compressed by increasing the power of the optical trap. The temperature rises to 12 μ K and the peak density of lithium (potassium) increases to about 10^{12} cm^{-3} (few 10^{11} cm^{-3}).

We detect Feshbach resonances by observing enhanced atom loss at specific values of the magnetic field [3], which is caused by three-body decay. For each mixture we perform a magnetic-field scan with a resolution of 0.03 mT between 0 and 74 mT (0 to 40 mT for the Li|1)K|3> mixture). A scan consists of many experimental cycles, each with a total duration of about 1 min during which the mixture is submitted for ten seconds to a specific magnetic-field value. The quantity of remaining atoms is measured by recapturing the atoms into the MOTs and recording their fluorescence light.

In Fig. 2, we show a loss spectrum of Li|1 \rangle K|2 \rangle . A striking feature is that the potassium atom number decreases by an order of magnitude at specific values of the magnetic field. Since the mixture contains an order of magnitude more lithium than potassium atoms, the lithium atom number does not change significantly by interspecies inelastic processes. Therefore, the potassium loss is exponential and near complete. In order to distinguish loss mechanisms involving only one species from those involving two species, we perform additional loss measurements, using samples of either pure 6 Li or pure 4 0K. Loss features A, B, C, D, and F only appear using a two-species mixture. Loss feature E persists in a pure 4 0K sample and can be attributed to a potassium p-wave Feshbach resonance [19].

On the basis of the experimental data only, we cannot unambiguously attribute loss feature C to an interspecies Feshbach resonance, since it coincides with a known 6 Li p-wave resonance [20,21].

Our main findings on positions and widths ΔB of the observed loss features are summarized in Table I, together with the results of two theoretical models described in the following.

Our analysis of the data requires finding the solutions for the Hamiltonian $H = H_{\alpha}^{\rm hf} + H_{\beta}^{\rm hf} + H^{\rm rel}$. To underline the generality of our model, we refer to Li as α and to K as β . The first two terms represent the hyperfine and Zeeman energies of each atom, $H^{\rm hf} = (a_{\rm hf}/\hbar^2) {\bf s} \cdot {\bf i} + \gamma_e {\bf s} \cdot {\bf B} - \gamma_n {\bf i} \cdot {\bf B}$, where ${\bf s}$ and ${\bf i}$ are the single-atom electron and nuclear spin, respectively, and γ_e and γ_n are the respective gyromagnetic ratios. The Hamiltonian of relative motion is

$$H^{\text{rel}} = \frac{\hbar^2}{2\mu} \left(-\frac{d^2}{dr^2} + \frac{l(l+1)}{r^2} \right) + \sum_{S=0,1} V_S(r) P_S, \quad (1)$$

where μ is the reduced mass, r is the interatomic separation, and l is the angular momentum quantum number for the relative motion. Defining the total electron spin as $\mathbf{S} = \mathbf{s}_{\alpha} + \mathbf{s}_{\beta}$, the projection operator P_S either projects onto the S = 0 singlet or S = 1 triplet spin states. The potential $V_S(r)$ is thus either for the singlet $X^1\Sigma$ or triplet $a^3\Sigma$ state. This Hamiltonian H conserves both l and M_F .

Our first method to locate the Feshbach resonances is inspired by a two-body bound state model for homonuclear [22] and heteronuclear [13] systems. We have expanded this previous work to include the part of the hyperfine interaction that mixes singlet and triplet levels. This mixing is crucial for the present analysis. We refer to this model as the asymptotic bound state model (ABM).

The ABM model expands the bound state solutions $|\Psi^l\rangle$ for each l in terms of $|\psi_S^l\rangle|S$, M_S , μ_α , $\mu_\beta\rangle$ where $|\psi_S^l\rangle$ is the asymptotic last bound eigenstate of the potential $V_S(r)+\hbar^2l(l+1)/(2\mu r^2)$ and $|S,M_S,\mu_\alpha,\mu_\beta\rangle$ are spin functions where M_S , μ_α , and μ_β are the magnetic quantum numbers of ${\bf S}$, ${\bf i}_\alpha$, and ${\bf i}_\beta$, respectively. Only spin functions with the same conserved $M_F=M_S+\mu_\alpha+\mu_\beta$ are allowed. Note that $S,M_S,\mu_\alpha,\mu_\beta$ are good quantum numbers for large magnetic field. Expanding $|\Psi^l\rangle$ in this basis and assuming that the overlap $\langle \psi_0^l|\psi_1^l\rangle$ is unity [23], the coupled bound state energies are found by diagonalizing the interaction matrix [18].

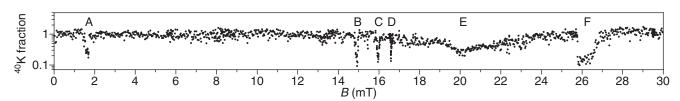


FIG. 2. Feshbach scan of the Li|1 \rangle K|2 \rangle mixture. The remaining fraction of 40 K atoms relative to off-resonant regions after 10 s interaction with 6 Li atoms is shown as a function of magnetic field. Loss features A, B, C, D, and F are due to interspecies Feshbach resonances. Loss feature E is caused by a 40 K p-wave Feshbach resonance [19].

TABLE I. Feshbach resonances in collisions between ^6Li and ^{40}K in a range from 0 to 76 mT. For their positions B_0 , we give the center of the measured loss features and the results from both the ABM and coupled channels calculations. The first columns give the ^6Li and ^{40}K channel indices i and j and the projection quantum number $M_{\text{F}} = -i + j - 4$. Note that the experimental width of a loss feature, ΔB , is not the same thing as the width ΔB_{S} related to the scattering length singularity. The latter is only defined for s-wave resonances, and not for the observed p-wave resonances. The typical statistical and systematic error in the experimental B_0 is about 0.05 mT for s-wave resonances.

		Experiment		ABM	Coupled channels	
i, j	$M_{ m F}$	B_0	ΔB	B_0	B_0	$\Delta B_{ m s}$
		(mT)	(mT)	(mT)	(mT)	(mT)
2, 1	-5	21.56 ^a	0.17	21.67	21.56	0.025
1, 1	-4	15.76	0.17	15.84	15.82	0.015
1, 1	-4	16.82	0.12	16.92	16.82	0.010
1, 1	-4	24.9	1.1	24.43	24.95	p wave
1, 2	-3	1.61	0.38	1.39	1.05	p wave
1, 2	-3	14.92	0.12	14.97	15.02	0.028
1, 2	-3	15.95 ^a	0.17	15.95	15.96	0.045
1, 2	-3	16.59	0.06	16.68	16.59	0.0001
1, 2	-3	26.3	1.1	26.07	26.20	p wave
1, 3	-2	Not observed		1.75	1.35	p wave
1, 3	-2	14.17	0.14	14.25	14.30	0.036
1, 3	-2	15.49	0.20	15.46	15.51	0.081
1, 3	-2	16.27	0.17	16.33	16.29	0.060
1, 3	-2	27.1	1.4	27.40	27.15	p wave

^aNear coincidences with lithium *p*-wave resonances [20,21]

The energies E_S^l of the last bound state of the S=0 and 1 potentials are eigenvalues of Eq. (1), and serve as free parameters in the ABM model. We can reduce this to only two binding energy parameters $E_0=-E_0^0$ and $E_1=-E_1^0$ if we use information about the actual shape of the potential. We can do this using model potentials derived from Refs. [24,25], and the van der Waals coefficient $C_6=2322E_ha_0^6$ ($E_h=4.35974\times10^{-18}$ J and $a_0=0.0529177$ nm) [26]. Each E_S can be varied by making small changes to the short range potential while keeping C_6 fixed. The energy E_S uniquely determines both the s-wave scattering length as well as E_S^l for l>0.

Figure 3 shows the bound state energies of the ABM model as a function of magnetic field for $M_{\rm F}=-3$. Feshbach resonances occur at the crossings of bound states and threshold. We find a good fit for the experimental resonance positions for parameters $E_0/h=716(15)$ MHz and $E_1/h=425(5)$ MHz, where the uncertainty represents 1 standard deviation, see Table I.

For additional analysis we have also used exact, yet much more computationally complex coupled channels calculations [27], varying the short range potential as discussed above. An optimized fit to the measured resonance positions gives $E_0/h = 721(10) \, \mathrm{MHz}$ and $E_1/h = 426(3) \, \mathrm{MHz}$. This corresponds to a singlet scattering length of 52.1(3) a_0 and a triplet scattering length of

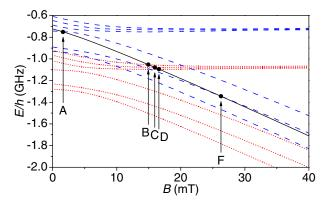


FIG. 3 (color online). Bound state energies versus magnetic field. Dotted (dashed) lines indicate the *s*-wave (*p*-wave) states. The two-body threshold for the Li|1 \rangle K|2 \rangle collision channel ($M_F = -3$) is indicated by the solid line. The dots and the corresponding arrows indicate the measured resonance positions (see Fig. 2).

63.5(1) a_0 . Thus, within the fitting accuracy to the experimental data, the prediction of the ABM model agrees with the result of the full coupled channels calculation. Table I shows the coupled channels resonance locations and widths for a representative calculation with $E_0/h = 720.76$ MHz and $E_1/h = 427.44$ MHz. The s-wave resonance width ΔB_s is defined by $a_s(B) = a_{bg}(1 - \Delta B_s/(B - B_0))$, where a_{bg} is the background scattering length near the resonance position B_0 . Note that ΔB_s need not be the same as the empirical width ΔB of a loss feature. All resonances except the $M_F = -3$ p-wave resonance near 1.6 mT agree with the measured positions within 0.13 mT. Fine-tuning of the long range potential would be needed to fit this resonance to comparable accuracy. Figure 4 shows the calculated s-wave scattering lengths and p-wave elas-

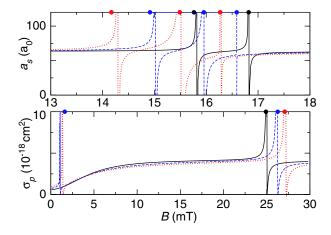


FIG. 4 (color online). Results from coupled channels calculations for the magnetic-field dependence of the s-wave scattering length $a_s(B)$ (upper panel) and the $m_l=0$ contribution to the p-wave elastic scattering cross section $\sigma_p(E)$ for $E/k_B=12~\mu{\rm K}$ (lower panel) for the channels in Table I with $M_{\rm F}=-4$ (solid line), -3 (dashed line), and -2 (dotted line). The dots indicate the measured resonance locations.

tic cross sections versus magnetic field B for this model. The background scattering length $a_{\rm bg}$ for the s-wave resonances is approximately 63 a_0 .

The accuracy and computational simplicity of the ABM model make resonance assignments very efficient, allowing rapid feedback between the experiment and theory during the exploratory search for resonances. As the ABM model in its present form does not yield the width of the resonances, the prediction of a resonance position is not expected to be more accurate than the corresponding experimental resonance width. For the ⁶Li-⁴⁰K mixture, the ABM model predicts hundreds of further resonances in various *s*- and *p*-wave channels up to 0.1 T [18].

A remarkable feature of the $^6\text{Li}^{-40}\text{K}$ system is the large widths of the p-wave resonances near 25 mT, which by far exceeds the width of the observed s-wave resonances. Naively, one would expect the s-wave resonances to be wider than their p-wave counterparts because of the different threshold behavior. However, in the present case the difference in magnetic moments between the atomic threshold and the relevant molecular state is found to be anomalously small, which stretches out the thermally broadened p-wave resonance features over an unusually wide magnetic field range. Also the asymmetry of the loss feature supports its interpretation as a p-wave resonance [20,21,28].

An important issue for future experiments is the character of the *s*-wave resonances, i.e., the question of whether they are entrance-channel or closed-channel dominated [3,4]. All our observed resonances are rather narrow and thus closed-channel dominated. The existence of entrance-channel dominated resonances would be of great interest to experimentally explore BEC-BCS crossover physics [1,2] in mixed Fermi systems. However, our coupled channels calculations for a partial set of predicted resonances have not yet found any such resonances, and their existence seems unlikely in view of the moderate values of the background scattering lengths [3,4].

In conclusion, we have characterized the interaction properties in an ultracold mixture of ⁶Li and ⁴⁰K atoms by means of Feshbach spectroscopy and two theoretical models. The results are of fundamental importance for all further experiments in the emerging field of Fermi-Fermi mixtures. Further steps will be the formation of bosonic ⁶Li⁴⁰K molecules through a Feshbach resonance and evaporative cooling towards the creation of a heteronuclear molecular Bose-Einstein condensate.

A double-degenerate mixture of ⁶Li and ⁴⁰K was recently demonstrated in a magnetic trap [29].

We thank E. Tiemann for stimulating discussions. The Innsbruck team acknowledges support by the Austrian Science Fund (FWF) and the European Science Foundation (ESF) within the EuroQUAM project. T.G.T. and

J. T. M. W. acknowledge support by the FOM-Program for Quantum gases. S. J. J. M. F. K. acknowledges support from the Netherlands Organization for Scientific Research (NWO). P. S. J. acknowledges partial support by the U.S. Office of Naval Research.

- [1] *Ultracold Fermi Gases*, Proceedings of the International School of Physics "Enrico Fermi," Course CLXIV, edited by M. Inguscio, W. Ketterle, and C. Salomon (IOS Press, Amsterdam, 2008).
- [2] S. Giorgini, L.P. Pitaevskii, and S. Stringari, arXiv:0706.3360 [Rev. Mod. Phys. (to be published)].
- [3] C. Chin, R. Grimm, P. Julienne, and E. Tiesinga, Rev. Mod. Phys. (to be published).
- [4] T. Köhler, K. Góral, and P. S. Julienne, Rev. Mod. Phys. 78, 1311 (2006).
- [5] I. Bloch, J. Dalibard, and W. Zwerger, arXiv:0704.3011 [Rev. Mod. Phys. (to be published)].
- [6] M. W. Zwierlein, A. Schirotzek, C. H. Schunck, and W. Ketterle, Science 311, 492 (2006).
- [7] G. B. Partridge et al., Science 311, 503 (2006).
- [8] W. V. Liu and F. Wilczek, Phys. Rev. Lett. 90, 047002 (2003).
- [9] D. S. Petrov, C. Salomon, and G. V. Shlyapnikov, J. Phys. B 38, S645 (2005).
- [10] M. Iskin and C. A. R. Sá de Melo, Phys. Rev. Lett. 97, 100404 (2006).
- [11] G. Orso, L.P. Pitaevskii, and S. Stringari, arXiv:0709.1690.
- [12] D. S. Petrov et al., Phys. Rev. Lett. 99, 130407 (2007).
- [13] C. A. Stan et al., Phys. Rev. Lett. 93, 143001 (2004).
- [14] S. Inouye et al., Phys. Rev. Lett. 93, 183201 (2004).
- [15] F. Ferlaino et al., Phys. Rev. A 73, 040702 (2006); 74, 039903(E) (2006).
- [16] E. Arimondo, M. Inguscio, and P. Violino, Rev. Mod. Phys. 49, 31 (1977).
- [17] A. Simoni et al., Phys. Rev. Lett. 90, 163202 (2003).
- [18] More details will be published elsewhere.
- [19] C. A. Regal, C. Ticknor, J. L. Bohn, and D. S. Jin, Phys. Rev. Lett. 90, 053201 (2003).
- [20] J. Zhang et al., Phys. Rev. A 70, 030702(R) (2004).
- [21] C. H. Schunck et al., Phys. Rev. A 71, 045601 (2005).
- [22] A.J. Moerdijk, B.J. Verhaar, and A. Axelsson, Phys. Rev. A 51, 4852 (1995).
- [23] The actual values are 0.979 for l=0 and 0.965 for l=1.
- [24] H. Salami et al., J. Chem. Phys. 126, 194313 (2007).
- [25] M. Aymar and O. Dulieu, J. Chem. Phys. 122, 204302 (2005).
- [26] A. Dervianko, J. F. Babb, and A. Dalgarno, Phys. Rev. A 63, 052704 (2001).
- [27] H. T. C. Stoof, J. M. V. A. Koelman, and B. J. Verhaar, Phys. Rev. B **38**, 4688 (1988).
- [28] F. Chevy et al., Phys. Rev. A 71, 062710 (2005).
- [29] M. Taglieber et al., Phys. Rev. Lett. 100, 010401 (2008).